





### VALVES FOR ULTRA-HIGH PURITY & SPECIALTY GASES

PRESENTATION	P. 004
- What is Puretec	P. 004
- Puretec valves applications	P. 005
TECHNOLOGY OVERVIEW	P. 006
PRODUCT RANGE OVERVIEW	P. 010
- Ultra high purity gases	P. 010
- High purity gases	P. 012
- Specific applications	
- Technical, corrosive, toxic gases	P. 013
ACCESSORIES & CONNECTORS	<u>P. 014</u>
ULTRA HIGH PURITY GASES	P. 016
- Electronic gases   Tied diaphram seal type cylinder va	
4 mm orifice / 200 bar	
6 mm orifice / 200 bar	
8 mm orifice / 45 bar	
- D551 - Ducal	P. 024
- D553 - Flowcal	P. 025
<ul> <li>Electronic gases   Tied diaphram seal type cylinder va for transporation</li> </ul>	lve P. 026
HIGH PURITY GASES	P 020
Diaphragm seal type cylinder valve	
- Diaphraght sear type tynnder varve	1.029
SPECIFIC APPLICATIONS   HYDROGEN, METHANE AND ACETY	<b>LENE</b> _P. 033
- O-ring seal type	P. 033
CORROSIVE AND TOXIC GASES	P. 035
- Packed type cylinder valve	
3 mm orifice / 200 bar	
6 mm orifice / 200 bar	P. 037
12 mm orifice / 45 bar	

# WHAT IS PURETEC | THE WORLD LEADER IN UHP CYLINDER VALVES



#### Rotarex Puretec manufactures and provides Ultra High Purity cylinder valves for

★ Technical & Inert gases
 ★ Reactive gases
 ★ Corrosive gases
 ★ Toxic gases

With the highest level of Purity Rotarex offers you the highest tightness technology.

With the highest expectation of safety, Rotarex offers you the "finest" UHP cylinder valves.

# A FULLY CONTROLLED PROCESS TO INSURE PURITY AND RELIABILITY

#### PURETEC CARRIES OUT PRODUCTION WITH CLEANROOM MANUFACTURING



#### STRICT QUALITY CONTROLS FOR EACH SINGLE VALVE


- ★ More than 14 visual, tactile or microscope controls realized on each valve
- ★ Microscope Toroids controls before and after the valve mounting
- ★ Internal & External tightness tests registered in the traceability system

- ★ Certified clean room: ISO 4 under the laminar flows under request (ISO 14644-1 cleanroom standards) and ISO 7 outside the laminar flows.
  - ★ 100% helium leak testing



# **PURETEC VALVES APPLICATIONS**

#### **GASES FOR THE ELECTRONIC INDUSTRY** SEMICONDUCTORS, FLAT PANEL DISPLAYS & PHOTOVOLTAICS



Many specific gases are used to manufacture processors found inside smartphones or computers, micro chips, image sensors and many other electronic devices.

Rotarex Puretec provides high performance UHP valves to ensure semiconductor companies to keep their manufacturing processes clean, safe and stable over time.

#### **GASES FOR THE CHEMICAL INDUSTRY** PETROCHEMICAL, COSMETICS OR RESEARCH CENTERS

The chemicals industry requires Rotarex high quality valves for high purity gases and mixtures. These gases are important in **refining processes**, to **protect substances** from **humidity** or oxygen, for **inerting**, reactor **cooling**, or **pH control**, and even to perform **tests** or **measurements** in research centers.



#### **CALIBRATION**



A calibration gas is a reference gas or gas mixture used as a comparative standard in the calibration of analytical instruments, like gas analyzers or gas detectors.

The calibration gas itself must **maintain a precisely defined composition**, like zero gas or span gas (for example, 500 ppm carbon monoxide in nitrogen).



# **TECHNOLOGY OVERVIEW**

#### **TIED DIAPHRAGM SEAL**



 Diaphragm

Gas Type: High, Ultra High purity, toxic & corrosive gases Applications: Electronics manufacturing, Chemical industry Purity grade: >8.0

#### **Advantages:**

- ★ Reduced dead spaces and gas wetted volumes allow easy purging process
- ★ Freedom of internal threads and springs insures minimum particles generation
- ★ Very low internal volume with minimum dead spaces. Particularly beneficial for hygroscopic, corrosive, pyrophoric or high purity gases where inert gas purging is necessary before opening or after closing the valve
- ★ Freedom from seizure when used with corrosive gases. Gas does not come into contact with the valve operating mechanism
- ★ Positive and effective operation, valve lower spindle is mechanically linked to the upper spindle and operating handwheel
- ★ Backed up welded diaphragms provide a permanent and durable gas tight seal

Gas Type: High purity, flammable & toxic gases Applications: Calibration, Laboratories, food industry Purity grade: >5.0

#### Advantages:

- ★ The gas does not come into contact with the valve operating mechanism
- ★ High leak tightness through diaphragm sealing
- ★ Low operating torque

**DIAPHRAGM SEAL** 



#### **PACKED SEAL**

# Packed

Gas Type: Corrosive, toxic gases & liquids Applications: Chemical industry Purity grade: >3.0

#### **Advantages:**

- ★ Freedom from seizure when use with corrosive gases gas does not come into contact with the valve operating system
- ★ Positive and effective operation valve spindle is mechanically linked to the operating handwheel, which only requires low closing torque
- ★ Long life valve spindle and seat are replaceable
- ★ Adjustable gland packing
- ★ Low internal volume this is particularly beneficial, when using the valve for hygroscopic, corrosive or high purity gases, where inert gas purging may be necessary before opening or after closing the valve
- ★ Left hand threaded counter screw to secure sealing mechanism even under excessive torque



Valve with integrated Flow Selector

Gas types: High purity gases Application: Calibration Purity grade: >5.0

#### Advantages:

- \* All in one design, a complete pre-engineered solution
- ★ Premium materials and components ensure purity of gas mixtures for precise calibration application
- ★ High outlet flow stability and performance
- ★ Less potential leak points
- \* Ergonomics, compact and lightweight design for mobile applications



# **TECHNOLOGY OVERVIEW**

#### **O-RING SEAL**

# 0-ring

Gas type: Inert & Mixtures, Flammable, Oxygen, Carbon Dioxide, Hydrogen, Methane and Acetylene

Applications: Industrial

Purity grade: >3.0

#### **Advantages:**

- ★ Standard Open/Close functionality
- ★ High life cycle thanks to a smart choice of materials
- ★ Safe, long, trouble free life under all service conditions

Gas Type: High, Ultra High purity, toxic, corrosive gases & Liquids Applications: Electronics manufacturing, Chemical industry Purity grade: >3.0

#### **Advantages:**

**BELLOWS SEAL** 

- \* High safety level thanks to sustainable metallicbellows, providing a high internal and external tightness (1.10<sup>-9</sup> mbar.l/s)
- ★ 100% Helium leak test performed on all valves
- ★ 100% degreased for Oxygen use
- ★ TPED approved according to international transport regulation
- ★ Welding, Face seal and Flange end connections as standard option
- ★ Fluid specific seat & body material and design
- ★ High Cv Value
- ★ Electropolished surface roughness



# 12\_N







# **NEW! OPEN-CLOSE INDICATOR** EFFICIENCY & SAFETY BY KNOWING THE VALVE POSITION AT-A-GLANCE





**CLOSED POSITION:** The open indicator is totally hidden under the skirt. The valve is transportable.



**PARTIALLY OPEN POSITION:** The open indicator covers the closed indicator after 70° handwheel rotation but the valve is not yet fully opened.



**INTERMEDIARY POSITION:** The open indicator doesn't entirely cover the closed indicator. Tightness is no longer guaranteed.



**FULLY OPEN POSITION:** The valve is fully opened once the mechanical stop is reached (270° rotation).



# ULTRA HIGH PURITY GASES | ELECTRONIC GASES

#### TIED DIAPHRAGM SEAL TYPE CYLINDER VALVES



4mm orifice / 200 Bar	D304	P. 016
Internal tightness	Soft	
Max. working pressure	200 bar	
Orifice	4 mm	
Cv	0.35	
Actuator	Manual	



D3855	P. 017
Soft	
200 bar	
4 mm	
0.35	
Pneumatic	

D306

150 bar

3,5 mm

0.28

Metal / Metal



D386S

<u>Soft</u> 200 bar <u>4 mm</u> 0.35 Pneumatic



P. 017	D354	P. 018
	Soft	
	200 bar	
	4 mm	
	0.35	
	Pneumatic	







P. 019

D356

150 bar

3,5 mm

Pneumatic

0.28

Metal / Metal


P. 019

/ 4mm orifice 200 Bar	D340S	P. 018
Internal tightness	Soft	
Max. working pressure	200 bar	
Orifice	4 mm	
Cv	0.29	
Actuator	Manual	

 Actuator
 Manual

 NB:For specific electronic gases (Nitrous Oxyde, Silane, Diborane), D388. For Tone Tank tube trailer, D334 (manual) or D382 (pneumatic)







D389S	P. 021
Soft	
200 bar	
6 mm	
0.55	
Pneumatic	



P. 021







45 Bar	D337	P. 022
Internal tightness	Soft	
Pressure	45 bar	
Orifice	8 mm	
Cv	0.7	
Actuator	Manual	

D387	P. 023
Soft	
45 bar	
8 mm	
0.7	
Pneumatic	

D342	P. 023
Soft	
45 bar	
8 mm	
0.55	
Manual	

For calibration application, refer to "Solution for Calibration Gas mixture" catalog: D00006



# ULTRA HIGH PURITY GASES | ELECTRONIC GASES

#### **VALVES WITH INTEGRATED PRESSURE REGULATOR (VIPR)**





P. 025

D553 - FLOWCAL

Manual with flow selector Stainless steel

P. 024

<u>Soft</u> 200 bar 4.5 bar

	D551 - DUCAL	
tness	Soft	

Internal tightness	Soft
Inlet Pressure	200 bar
Outlet Pressure	1-4 bar
Actuator	Manual
Material	Stainless steel

#### TIED DIAPHRAGM SEAL TYPE LINE VALVES FOR TRANSPORTATION







4mm orifice / 200 Bar	D604	P. 026
Internal tightness	Soft seat	
Pressure	200 bar	
Orifice	4 mm	
Cv	0.3	
Actuator	Manual	

D654	P. 027
Soft	
200 bar	
4 mm	
0.3	
Pneumatic	

D688	P. 027
Soft (knife edge seat)	
200 bar	
<u>4 mm</u>	
0.20	
Pneumatic	





P. 028	D689S	P. 028
	Soft	
	200 bar	
	<u>6 mm</u>	
	0.5	
	Pneumatic	

#### **BELLOWS VALVE\***

6mm orifice / 200 Bar D639S

200 bar

6 mm

0.5 Manual

Internal tightness Soft

Pressure

Actuator

Orifice

Cv



	HP 2008/2012
Internal tightness	Bellow sealing
Max. working pressure	240 bar (24 MPA)
Orifice	8 / 12mm
Cv	Between 0.77 and 2.15 depending on seat diameter
Actuator	Manual







HP 2008/2012 CN	K300	K300
Bellow sealing	Bellow sealing	Bellow sealing
240 bar (24 MPA)	Between 15 and 100 bar depending on seat diameter	Between 15 and 100 bar depending on seat diameter
8 / 12mm	8 /12 / 20 / 32 / 50 / 80mm	8/12/20/32/50/80mm
Between 0.77 and 2.15 depending on seat diameter	Between 0.78 and 114 depending on seat diameter	Between 0.78 and 114 depending on seat diameter
Pneumatic	Manual	Pneumatic

\*for detailled informations, refer to catalog E04015 - Line valves UHP cryogenic



# HIGH PURITY GASES | CALIBRATION

#### **DIAPHRAGM SEAL TYPE CYLINDER VALVES**



4mm orifice / 200 Bar	D200	P. 029
Internal tightness	Soft	
Pressure	200 bar	
Orifice	4 mm	
Cv	0.35	
Actuator	Manual	



D250

200 bar

4 mm

Manual

0.25

Soft (lecture bottles)



P. 030

D265

Soft

0.3

200 bar

3,5 mm

Manual

P. 030



#### D283 (RPV inline) P. 031

Soft	
200 bar	
3,5 mm	
0.2	
Manual	

(j)
A
and the second

#### D282 (RPV offline) P. 031

oft
200 bar
3,5 mm
).21
Manual



3,5mm orifice / 315 Bar	D203	P. 032
Internal tightness	Soft	
Pressure	315 bar	
Orifice	3,5 mm	
Cv	0.35	
Actuator	Manual	



/ 8mm orifice 45 Bar	<b>D285</b> (Dual port)	P. 032
Internal tightness	Soft	
Pressure	45 bar	
Orifice	8 mm	
Cv	1	
Actuator	Manual	

For other calibration application (Constant flow valve, regulators...), refer to "Solution for Calibration Gas mixture" catalog: D00000

# SPECIFIC APPLICATIONS | HYDROGEN, METHANE AND ACETYLENE

#### **O-RING SEAL TYPE**





	D605	P. 033	D488
Internal tightness	Soft		Soft
Pressure	300 bar		300 bar
Orifice	12 mm		6 mm
Cv	1.8		0.8
Actuator	Manual		Manual

D488	P. 034
Soft	
300 bar	
<u>6 mm</u>	
0.8	
Manual	



# **CORROSIVE AND TOXIC GASES**

#### PACKED TYPE CYLINDER VALVES



D100	P. 035
Metal / Metal	
200 bar	
3,3 mm	
0.3	
Manual	
	Metal / Metal 200 bar 3,3 mm 0.3



D131	P. 036
Metal / Metal	
200 bar	
2,8 mm	
0.25	
Pneumatic	









/ 6mm orifice 200 bar	D160S	P. 037
Internal tightness	Soft	
Pressure	200 bar	
Orifice	6 mm	
Cv	0.9	
Actuator	Manual	

D156S	P. 038
Soft	
200 bar	
6 mm	
0.9	
Pneumatic	

D195S	P. 038
Soft	
200 bar	
<u>6 mm</u>	
0.9	
Manual	

D161S	P. 039
Metal / Metal	
200 bar	
6 mm	
0.9	
Manual	





	D154S (Drum valve)	P. 039
Internal tightness	Soft	
Pressure	200 bar	
Orifice	6 mm	
Cv	1.1	
Actuator	Manual/Key operated	

D167S (RPV offline)	P. 040
Soft	
200 bar	
6 mm	
0.3	
Manual	



/ 12mm orifice 200 bar	D158 (Drum valve)	P. 041
Internal tightness	Soft seat	
Pressure	200 bar	
Orifice	12 mm	
Cv	2.9	
Actuator	Manual/Key operated	

Ţ	

D183 (with non-return valve)	P. 042
Soft (reversed seat)	
200 bar	
12 mm	
1.1	
Manual	

All valves are available in brass, chrome plated brass, stainless steel or Monel



# ACCESSORIES

# FILLING PORT (service oxygen clean) CALIBRATED FLOW RESTRICTOR TUBE (service oxygen clean) Image: Comparison of the service oxygen clean Image: Comparison of the service oxygen clean

# **CYLINDER CONNECTORS & FILLING CONNECTORS**

Connects regulators, supply boards or switch over boards to gas cylinders directly, or via a flexible hose or pigtail

#### **CYLINDER FITTINGS**

- ★ High pressure
- ★ 300 bar / 4350 psig
  ★ Chrome plated brass
- or stainless steel

#### Special requirements on request



#### **KEY FEATURES**

- Cylinder connector according to the following standards: AFNOR, DIN, BS, CGA, NEN, UNI, FTSC 300 bar ...
- Other connections on demand
- Outlet connection: 16 x 1.336 Male or ¼ NPT Male
- Material: chrome plated brass or stainless steel

#### **OPTIONS**

- 300 bar (FTSC) version
- Raw brass version
- Mounted on flexible hose or pigtail





# **DIAPHRAGM VALVES**



	M4SI
Technology	Diaphragm
Max. Working Pressure	240 bar (3481 psig)
Temperature Range	-40°C to +150°C (-40°F to 302°F)
Flow Capacity (Cv)	0.2
Material	Stainless steel 316L / VAR





Diaphragm	
240 bar (3481 psig)	
-40°C to +150°C (-40°F to 302°F)	
0.5	
Stainless steel 316L / VAR	

M8SI



	M12
Technology	Diaphragm
Max. Working Pressure	15 bar (218 psig)
Temperature Range	-40°C to +150°C (-40°F to 302°F)
Flow Capacity (Cv)	1.75
Material	Stainless steel 316L / VAR

# **PRESSURE REGULATORS**





RX1000
Diaphragm
Standard: 200 bar (2901 psig) HF: 50 bar (725 psig)
2/4/7/10 bar (29/58/102/145 psig)
-20°C to +65°C (-4°F to +149°F)
Standard: 0.09 HF: 0.2
Stainless steel 316L / VAR
Up to 100



RX2200 Diaphragm 240 bar (3481 psig)

3/8/10/15/25/50 bar (44/116/145/218/363/725 psig)
-20°C to +65°C (-4°F to +149°F)
0.2
Stainless steel 316L / VAR
Up to 1150



RX2400 Diaphragm 240 bar (3481 psig)

2/4/7/10 bar (29/58/102/145 psig) -20°C to +65°C (-4°F to +149°F) Standard: 0.09 HF: 0.2 Stainless steel 316L / VAR Up to 300



M8.1	
Diaphragm	
240 bar (34	81 psig)
-40°C to +1	50°C (-40°F to 302°F)
0.35	
Stainless ste	eel 316L



Diaphragm Stanard: 240 bar (3481 psig) HF: 50 bar (725 psig) 5/8/10 bar (73/116/145 psig)

-20°C to +65°C (-4°F to +149°F) Standard: 0.45 HF: 1.2 Stainless steel 316L / VAR

\*For detailled information, refer to E00015 - UHP valves & regulators



# ULTRA HIGH PURITY GASES | ELECTRONIC GASES

#### TIED DIAPHRAGM SEAL TYPE CYLINDER VALVES | 4MM ORIFICE / 200 BAR

- Cylinder valves for UHP corrosive, reactive and toxic gases
- 200 bar
- 4mm orifice size
- available with open/close indicator for manual valves

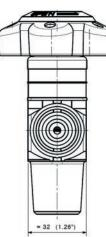
#### **KEY FEATURES**

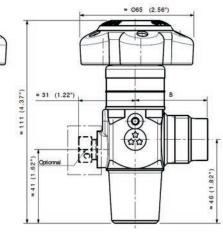
- Tied diaphragm design with minimal gas wetted volume.
- Combined soft and metal seat design with low permeation rate.
- Positive operation due to mechanical link of the upper and lower spindle.
- Patented operating mechanism.
- Threaded weep hole for leak test and pipe away connection.
- No particle generating threads in the gas wetted part
- Optional pressure relief device (PRD)



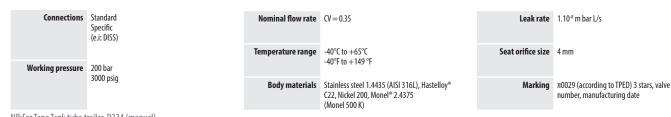
#### D304








#### SPECIFICATIONS



NB:For Tone Tank tube trailer, D334 (manual)





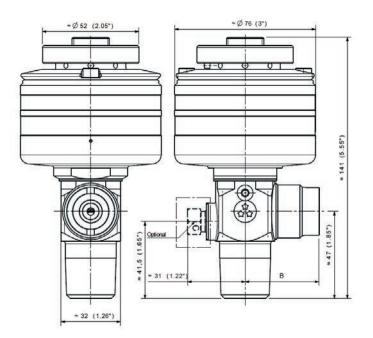


Nominal flow rate CV = 0.35

NB:For specific electronic gases (Nitrous Oxyde, Silane, Diborane), D388.

D386S





**SPECIFICATIONS** 

Connections	According (inter-)national standards and customer's specifications	Temperature range	-40°C to +65°C -40°F to +149°F (without PRD)	Seat orifice size	4,5 mm
Working pressure	200 bar 3000 psig	Body materials	Stainless steel 1.4435 (AISI 316L), Hastelloy® C22, Nickel 200, Monel®		π0029 (according to TPED), 3 stars,
Nominal flow rate	CV = 0.25	Leak rate	1.10-8 m bar l/s		valve number, manufacturing date
NB:For specific electron	ic gases (Nitrous Oxyde, Silane, Diborane), D388.				

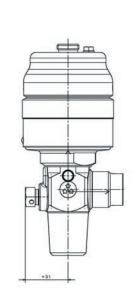
xyde, S ALL RIGHTS OF CHANGE RESERVED

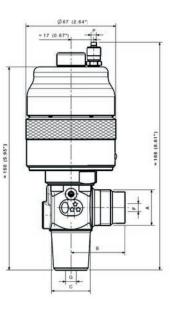


#### **18** ULTRA HIGH PURITY GASES

#### D354







#### SPECIFICATIONS

Connections	According (inter-)national standards, customer's specifications	Nominal flow rate	CV=0.35	Leak rate	1.10 <sup>®</sup> m bar l/s
Working pressure	200 bar	Temperature range	-40°C to +65°C -40°F to +149 °F (without PRD)	Seat orifice size	4 mm
	3000 psig	Body materials	Stainless steel 1.4435 (AISI 316L)/option Hastelloy 2.4602 (UNS N 06022)	-	$\pi 0029$ (according to TPED), valve number, manufacturing date, Connections, seat material, 3 stars

#### D340S

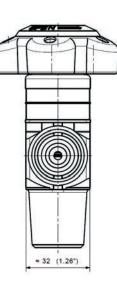


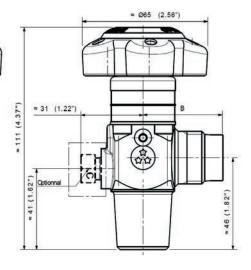
#### Other (J.ST) for CQ4. DISE.719 Centred on connection variants Linked inter with the lade somewhere Other SQ2 (2007) Other SQ2 (2007)

Connections	According (inter-)national standards and customer's specifications	Temperature range	-40°C to +65°C -40°F to +149 °F (without PRD)	Seat orifice size	4 mm
Working pressure	200 bar 3000 psig	Body materials	Stainless steel 1.4435 (AISI 316L), Hastelloy C22		π0029 (according to TPED), 3 stars,
Nominal flow rate	CV=0.35	Leak rate	1.10 <sup>8</sup> m bar l/s		valve number, manufacturing date





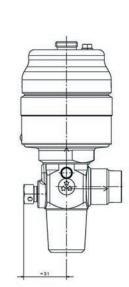


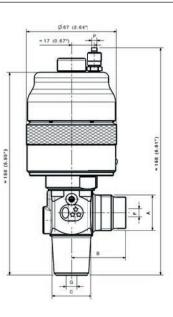


Working pressure     150 bar	orifice size 3.5 mm
2175 psi Body materials Stainless steel 1.4435 (AISI 316L), Hastelloy C22	Marking $\pi$ (according to TPED), 3 stars, valve number, manufacturing date

D356







 $\star \star \star$ 

ROTAREX

Connections	According (inter-)national standards, customer's specifications	Nominal flow rate	CV = 0.28	Leak rate	1.10 <sup>®</sup> m bar l/s
Working pressure 150 bar 2175 psi		-40°C to +65°C -40°F to +149 °F (without PRD)	Seat orifice size	3.5 mm	
		Stainless steel 1.4435 (AISI 316L)/ Hastelloy 2.4602 (UNS N06022)	Marking	$\pi$ (according to TPED), valve number, Manufacturing date, Connections, 3 stars	

# ULTRA HIGH PURITY GASES | ELECTRONIC GASES

#### TIED DIAPHRAGM SEAL TYPE CYLINDER VALVES 6MM ORIFICE / 200 BAR

- Cylinder valves for UHP
  gases
- 200 bar
- 6mm orifice size
  available with open/close indicator for manual valves

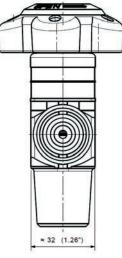
#### **KEY FEATURES**

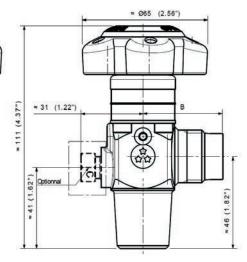
- Tied diaphragm design with minimal gas wetted volume.
- Combined soft and metal seat design with low permeation rate.
- The valve allows a high Cv value at high pressure.
- Positive operation due to mechanical link of the upper and lower spindle.
- Threaded weep hole for leak test and pipe away connection.
- No particle generating threads in the gas wetted part
- Optional pressure relief device (PRD)



#### D339S



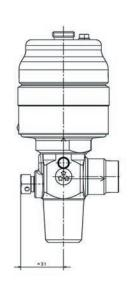


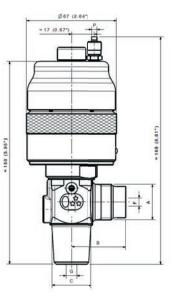


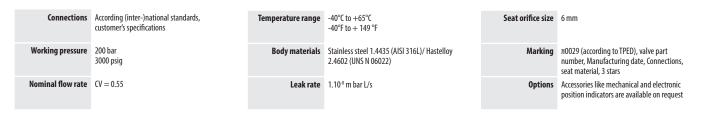
Connections	According (inter-)national standards, customer's specifications	Nominal flow rate	CV=0.55	Leak rate	1.10 <sup>.8</sup> m bar I/s
Working pressure		Temperature range	-40°C to +65°C -40°F to +149 °F (without PRD)	Seat orifice size	6 mm
	3000 psi		Stainless steel 1.4435 (AISI 316L), Hastelloy C22	Marking	$\pi 0029$ (according to TPED), 3 stars, valve number, manufacturing date











#### D349



### 

Ø85 (3.35") for CGA-DISS-710

#### SPECIFICATIONS

Connections	According (inter-)national standards, customer's specifications	Nominal flow rate	CV = 0.5	Leak rate	1.10 <sup>8</sup> m bar L/s
orking pressure	2001	Temperature range	-40°C to +65°C -40°F to +149 °F (without PRD)	Seat orifice size	6 mm
orking pressure	3000 psi				
	2000 hzi	Body materials	Stainless steel 1.4435 (AISI 316L)	Marking	π0029 (according to TPED), valve number, Manufacturing date, 3 stars

Wor



130 (5.12")

# ULTRA HIGH PURITY GASES | ELECTRONIC GASES

#### TIED DIAPHRAGM SEAL TYPE CYLINDER VALVES 8MM ORIFICE / 45 BAR

- Cylinder valves for UHP corrosive, reactive and toxic gases
- 45 bar
- 8mm orifice size
- available with open/close indicator for manual valves

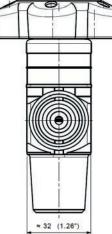
#### **KEY FEATURES**

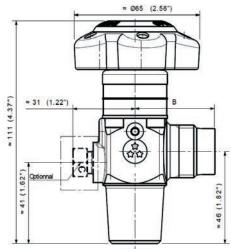
- Backed up welded diaphragms provide a high leak tightness integrity
- Reduced dead spaces and gas wetted volumes allow easy purging process
- No particle generating threads in the gas wetted part
- Gas will not come in contact with the valve operating system
- Positive and effective operation, valve lower spindle is mechanically linked to the upper spindle and operating hand wheel
- Optional pressure relief device (PRD)
- The tapped vent hole (M4 thread) allows the connection of a leak detector




#### D337





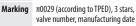


#### SPECIFICATIONS

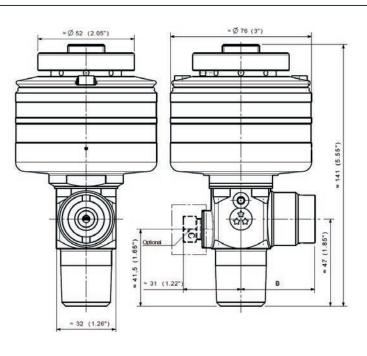


	≈ 32 (1.26°)		
Temperature range	-40°C to +65°C -40°F to +149 °F (without PRD)		
Body materials	Stainless steel 1.4435 (AISI 316L), Hastelloy (22, Nickel 200,Monel 2.4360 (Monel 400)		
Leak rate	1.10 <sup>-8</sup> m bar l/s		

Seat orifice size 8 mm



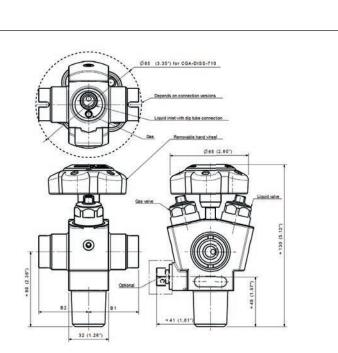




Connections	According (inter-)national standards and customer's specifications	Temperature range	-40°C to +65°C -40°F to +149 °F (without PRD)	Seat orifice size	8 mm
Working pressure	45 bar 652 psi	Body materials	Stainless steel 1.4435 (AISI 316L), Hastelloy® C22, Nickel 200, Monel® 2.4375 (Monel 500 K)		
	052.051		222, Malel 200, Molel 2. 1575 (Molel 500 R)		π0029 (according to TPED), 3 stars,
Nominal flow rate	CV = 0.7	Leak rate	1.10 <sup>-8</sup> m bar l/s		valve number, manufacturing date

D342





Connections	According (inter-)national standards and customer's specifications	Temperature range	-40°C to +65°C -40°F to +149°F (without PRD)	Seat orifice size	8 mm
Working pressure	45 bar 652 psi	Body materials	Stainless steel 1.4435 (AISI 316L), astelloy C22		π0029 (according to TPED), 3 stars,
Nominal flow rate	CV = 0.55	Leak rate	1.10 <sup>8</sup> m bar l/s		valve number, manufacturing date



# D551 - DUCAL INTEGRATED VALVE WITH ADJUSTABLE PRESSURE REGULATOR

- Designed for wide range

#### of specialty gases

- Used to calibrate analyzers - Cylinder valve with adjustable pressure regulator.



#### FILLING OPERATIONS

## **KEY FEATURES**


- All-in one design
- Pre-engineered complete solution to optimize your calibrated gas supply
- Fully protected & integrated solution with ergonomic and aesthetic design
- Superior productivity and better sealing due to reduction of potential leak points

#### **Easier and safer**

- Easy handling and better protection thanks to plastic guard
- Compact and light weight design ideal for mobile applications key features
- High outlet flow stability and performance thanks to diaphragm technology
- Premium material and components ensure quality of gas mixtures to preserve required properties for calibration application

#### **Higher productivity**

- Buy one complete system instead of many individual components
- Save your time and be much more effective with built-in solution



Connections	25E – ISO 11363 ¾″ NGT CGA-V1	Temperature range	-20°C to +60°C -5°F to + 140 °C	Internal components	Stainless Steel
				Leak rate	1.10 <sup>-7</sup> m bar L/s HEL
Working pressure	Inlet : 200 Bar / 3000 psig	Seat seal	PA - PCTFE		
	Vorking pressure Inlet : 200 Bar / 3000 psig Outlet:1-4Bar(14- 65 psig)			Property level	Cleaned for oxygen service
Nominal flow rate	1L/min at 3 bars	0-ring	EPDM or FPM depending of		To be defined according to
	Max flow rate 10 L/min at 4bars	-	application	connection	To be defined according to norms and gas types



# FLOWCAL - SERIES D553 | INTEGRATED VALVE WITH FLOW SELECTOR

Designed for wide range of specialty gases



#### **KEY FEATURES**

#### All-in one design

- Pre-engineered complete solution to optimize your calibrated gas supply
- Ready to be used system, just take it and use it. No more components assembly and settings before use
   Fully protected & integrated solution with ergonomic
- and design
- Productivity and with integrated design

#### Easier and safer

- Easy handling and better protection thanks to plastic guard
- Integrated solution to reduce leak points risks. The
- valve is designed to have directly used pressure at the outlet without any additional connection on high pressure ports.
- Universal hose barb connection to ensure easy "plug-in" system
- Compact and light weight design ideal for mobile applications

#### **Higher productivity**

- Buy one complete system instead of many individual components



- 34,6 mn 1.36" -43,7 mm

#### **SPECIFICATIONS**

Connections	According to local standard	Temperature range	-20°C to +60°C -5°F to + 140°C	Body + internal parts	Stainless Steel
Working pressure	200 bar / 3000 psig	Seat seal	PCTFE	Leak rate	1.10 <sup>-4</sup> m bar L/s. HEL
Nominal flow rate	0,5 - 15 L/min. Others on request	0-ring	EPDM - FPM	Property level	Cleaned for oxygen service



- 56,6 mm

~ 41,6 mm 1.64"

# ULTRA HIGH PURITY GASES | ELECTRONIC GASES

#### TIED DIAPHRAGM SEAL TYPE LINE VALVES FOR TRANSPORTATION

- Line valves for UHP gas distribution systems
- available with open/close indicator for manual valves

#### **KEY FEATURES**

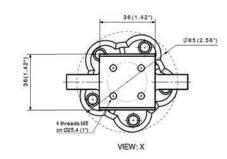
- Combined soft and metal seat design with low permeation rate.
- Welded diaphragms provide a high leak tightness integrity
- Tied diaphragm design which minimizes gas wetted volume to allow easy purging.
- No moving components in the gas wetted area to not generate particles.
- Secondary sealing to prevent the gas coming in contact with actuator in the case of diaphragm failure.
- Threaded weep hole for leak test and pipe away connection (M4 thread), allows the connection
- to a leak detector.
- Front and back panel valve fixation

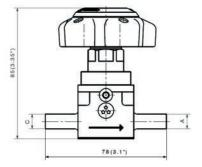


#### D604



#### Back panel mounting

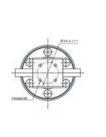




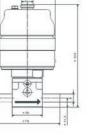
Connections	Welded connection according to standards	Temperature range	-40°C to +65°C -40°F to + 149 °F	Seat orifice size	4 mm
Working pressure		<b>Body materials</b>	Stainless steel 1.4435 (AISI 316L)		
	3000 psig			Marking	π0029 (according to TPED), Manufacturing
Nominal flow rate	CV = 0.3	Leak rate	1.10 <sup>-8</sup> m bar L/s		date, 3 stars, valve part number, Nominal pressure and flow direction

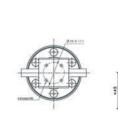




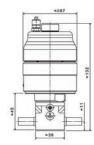


Standard valve





Valve with locking function

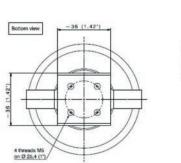


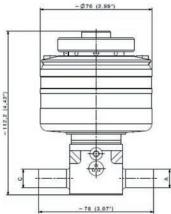
#### SPECIFICATIONS

Connections	Butt welding or welded with nipples defined by standard or by customers	Nominal flow rate	CV = 0.3	Leak rate	1.10 <sup>.8</sup> m bar L/s
				Seat orifice size	4 mm
		Temperature range	-40°C to +65°C		
Working pressure 200 bar 3000 psi ( up to 240 bar for filling pressure)		-40°F to + 149 °C		π0029 (according to TPED), Valve part	
	Body materials	Stainless steel 1.4435 (AISI 316L)		number, manufacturing date, nominal pressure and flow direction, Connections - seat material, 3 stars	

#### D688

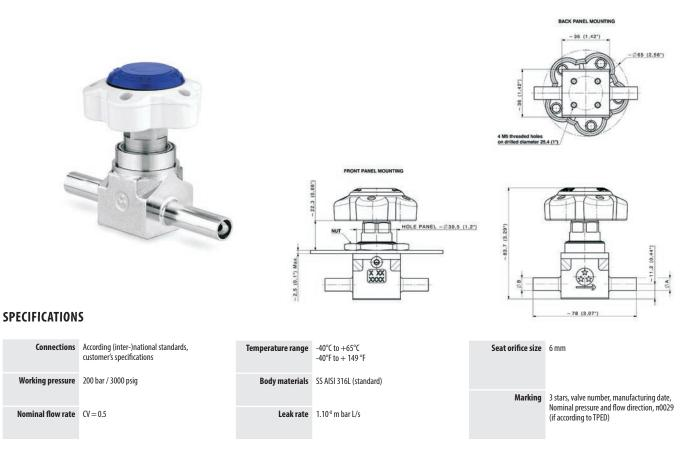




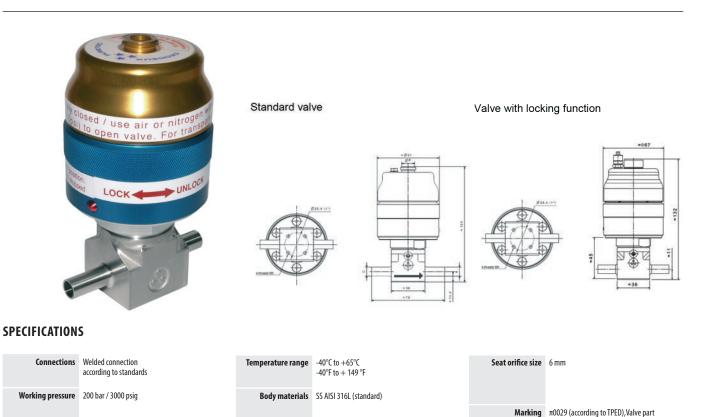


Connections	According (inter-)national standards, customer's specifications	Nominal flow rate	CV = 0.25	Leak rate	1.10 <sup>®</sup> m bar L/s
Working pressure 200 bar 3000 psig	Temperature range	-40°C to +65°C -40°F to + 149 °F (without PRD)	Seat orifice size	4 mm	
	Body materials	Stainless steel 1.4435 (AISI 316L)	Marking	π0029 (according to TPED), 3 stars, valve number, manufacturing date, Nominal pressure and flow direction	





D689S



Leak rate 1.10<sup>-8</sup> m bar L/s

Nominal flow rate CV = 0.5



number, manufacturing date, nominal

pressure and flow direction, Connections seat material, 3 stars

# **HIGH PURITY GASES** | CALIBRATION

#### **DIAPHRAGM SEAL TYPE CYLINDER VALVES**

- Cylinder valves for High Cylinder valves for high Purity gases, flammable & toxic gases
  for calibration, laboratories and food industry
- applications

#### **KEY FEATURES**

- Soft seat sealing arrangement offers low operating torque
- Valve seat captivated to avoid extrusion and blockage of the valve
- High leak tightness integrity through diaphragm sealing
- High performance thrust pad



#### D200



#### **SPECIFICATIONS**

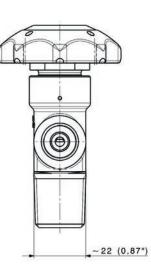
	~Ø65 (2.56*)
-119,4 [4,7%	Optional
	~ 39 (1,53")
~ 32 (1,26*)	~30.6 (1,20°) B

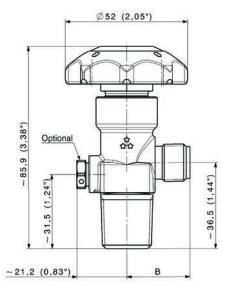
Connections	According (inter-)national standards and customer's specifications	Temperature range	-40°C to +65°C -40°F to + 149 °F	Seat orifice size	3.5 mm
Working pressure	200 bar 3000 psi	Body materials	Brass, stainless steel, nickel		
	5000 [51			Marking	π0029 (according to TPED), Valve part number, manufacturing date, nominal
Nominal flow rate	CV = 0.35	Leak rate	1.10 <sup>-7</sup> m bar L/s		pressure and flow direction, Connections -
					seat material, 3 stars



ALL RIGHTS OF CHANGE RESERVED



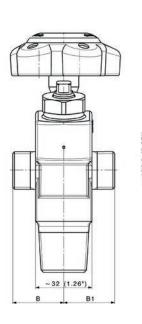


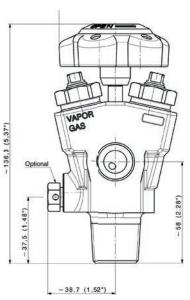




D265



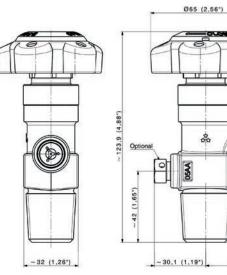


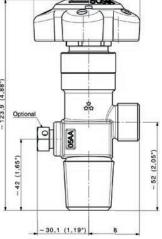



Connections	According (inter-)national standards and customer's specifications	Temperature range	-20°C up to +65°C -4°F up to +149°F	Seat orifice size	3.5 mm
Working pressure	200 bar 3000 psi	Body materials	Brass, stainless steel		
	1000 131			Marking	$\pi$ 0029 (according to TPED), manufacturing
Nominal flow rate	CV = 0.35	Leak rate	1.10 <sup>-7</sup> m bar L/s		date, 3 stars, valve number











D282 (RPV offline)



#### - 130.3 (5.13") Optional 0 Sir N ~45 (1.77") ~45 (1,77") ~41 (1.61") ~36,6 (1.44\*) ~31.5 (1.24\*) ~7.5 (0.30") в

 $\star$ 

\*\*

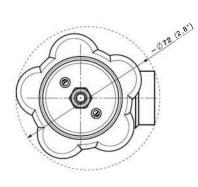
ROTAREX

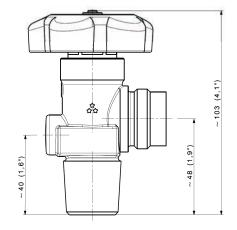
Connections	According (inter-)national standards and customer's specifications	Temperature range	-20°C up to +65°C -4°F up to +149°F	Seat orifice size	3.5 mm
Working pressure	200 bar 3000 psi	Body materials	Stainless steel 1.4435 (AISI 316L), Stainless steel 1.4305 (AISI 303), Brass	Marking	$\pi$ (according to TPED), manufacturing date,
Nominal flow rate	CV = 0.21	Leak rate	1.10 <sup>-7</sup> m bar L/s		3 stars, valve part number, valve inlet, valve outlet




#### **32** HIGH PURITY GASES





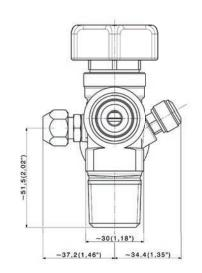


#### **SPECIFICATIONS**

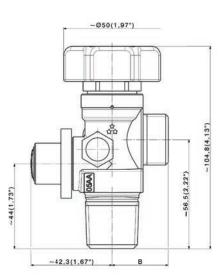


#### D285 (Dual port - 8mm orifice / 45 bar)





Ter



#### **SPECIFICATIONS**

Connections	1⁄4″ SAE
Working pressure	45 bar 650 psi
Nominal flow rate	CV = 1.0

**	
$\sim \sim$	

mperature range	-40°C up to +65°C -40°F up to +149°F	Seat orifice size	8 mm
Body materials	Brass CW617N or stainless steel 1.4305 (AISI 303)		
		Safety	CG1 – 2
Leak rate	1.10 <sup>-7</sup> m bar L/s		

Safety CG1 – 2 - 3 - 4 - 5 – 7

# SPECIFIC APPLICATIONS | HYDROGEN, METHANE AND ACETYLENE

#### **O-RING SEAL TYPE**

Cylinder, tube trailer or bundle valves for specific Hydrogenm mathane and acetylene applications

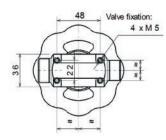
#### **KEY FEATURES**

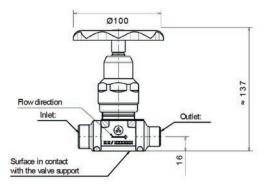
- Non-rotating, thread less lower spindle.
- No particle shedding in gas wetted valve cavity.
- ring and fitted into gland nut guarantee a secondary sealing and exclude humidity
- Soft seat captivated to avoid extrusion and good sealing performances.
- Lower spindle design allows a smooth opening
- of the valve, and prevents adiabatic compression.
- Possibility to add a Residual Pressure Valve (RPV)



D605





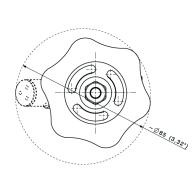


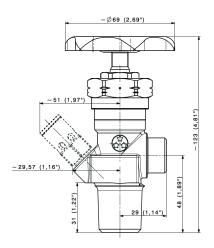
ROTAREX

Connections	According (inter-)national standards and customer's specifications	Temperature range	-20°C up to +65°C -4°F up to +149°F	Seat orifice size	12 mm
Working pressure	300 bar 4350 psi	Body materials	Stainless steel 1.4435 (AISI 316L)		
	4550 µ51			Marking	$\pi$ 0029 (according to TPED), manufacturing date, 3 stars, valve part number, valve inlet,
Nominal flow rate	CV = max. 1.8 or 1.5	Leak rate	<1.10 <sup>-3</sup> m bar L/s		valve outlet









Connections	According (inter-)national standards and customer's specifications	Temperature range	-20°C up to +65°C -4°F up to +149°F	Seat orifice size	6 mm
Working pressure	300 bar 4350 psi	Body materials	Stainless steel 1.4435 (AISI 316L)	Marking	$\pi$ (according to TPED), manufacturing date,
Nominal flow rate	CV=0.8	Leak rate	<1.10 <sup>-3</sup> m bar L/s		3 stars, valve part number, valve inlet, valve outlet



# **CORROSIVE AND TOXIC GASES**

#### PACKED TYPE CYLINDER VALVES | 3MM ORIFICE / 200 BAR

 Cylinder valves for high purity corrosive gases

#### • 200bar

#### **KEY FEATURES**


- Freedom from seizure when used with corrosive gases- gas does not come into contact with the valve operating mechanism.
- Positive and effective operation-valve spindle is mechanically linked to the operating hand wheel, which only requires low closing torque.
- Long life-valve, all internal parts are replaceable
- Adjustable gland packing-in the unlikely event of a leakage occurring past the valve spindle, when opening the valve, rectification is readily achieved by retightening the gland packing nut.
- Low internal volume-this is particularly beneficial, when using the valve for hygroscopic, corrosive or high purity gases, where inert gas purging may be necessary before opening after closing the valve.

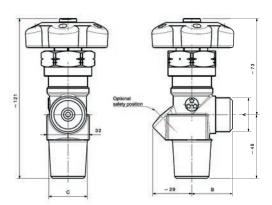


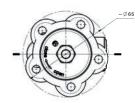
D100



**SPECIFICATIONS** 







Leak rate <1.10<sup>-6</sup> m bar L/s

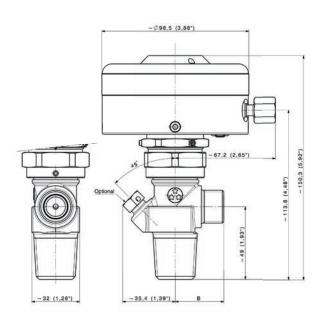
Seat orifice size 3.3 mm

Marking π 0029(according to TPED), manufacturing date, 3 stars, valve part number, valve inlet, valve outlet



ALL RIGHTS OF CHANGE RESERVED





Connections	According (inter-)national standards and customer's specifications	Temperature range	-20°C up to +65°C -4°F up to +149°F	Seat orifice size	2.8 mm
Working pressure	200 bar 3000 psi	Body materials	Stainless steels 1.4305 (AISI 303) and 1.4435 (AISI 316L), AISiBz and brass	Marking	π 0029(ac
Nominal flow rate	CV=0.25	Leak rate	<1.10 <sup>-5</sup> m bar L/s		date, 3 sta

ng  $\pi$  0029(according to TPED), manufacturing date, 3 stars, valve number



## PACKED TYPE CYLINDER VALVES 6 MM ORIFICE / 200 BAR

- Cylinder valves for high purity, corrosive and toxic gases
- 200 bar
- 6mm orifice size

## **KEY FEATURES**

- 2-piece sturdy stem design in order to reduce particle generation.
- Non rotating lower spindle for increasing tightness during life time.
- No particle shedding threading in gas wetted areas.
- Self-adjusting compression of V-packings using disc
- springs, allowing a service temperature range from -40° to +65°C. - Locking nut having left-hand thread that secures
- the valve mechanism, even if excessive torques are applied.
- O-rings fitted behind V-packings guarantee a secondary sealing, and they avoid the risk of humidity coming in contact with the gas wetted areas.
- Soft seat induces low operating torque.
- Soft seat is fixed with a special screw and its design improves the valve's robustness against over torques.



#### D160S



### SPECIFICATIONS

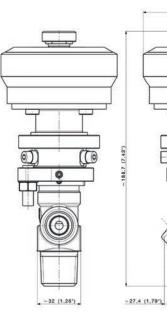
	fo	Ø65 (2	2.56")	•	1
	I E	I	Ŧ		
RD position, if quipped with				ר	<b>#128</b> (5.04")
5				<u>}</u> —	48 (1.89")

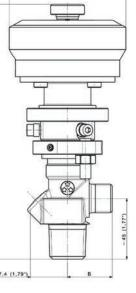
	According (inter-)national standards and customer's specifications	Temperature range	-40°C up to +65°C -40°F up to +149°F	Seat orifice size	6 mm
Working pressure	200 bar 3000 psi	Body materials	Stainless steel 1.4305 (AISI 303), 1.4435 (AISI 316L), Brass CW617N, ASB		
Nominal flow rate	CV = 0.9	Leak rate	<1.10 <sup>-5</sup> m bar L/s		$\pi$ 0029 (according to TPED), manufacturing date, 3 stars, valve part number, valve inlet, valve outlet



## D156S







Ø86 (3.39")

## SPECIFICATIONS

Connections	Standards	Temperature range	- 40°C + 70°C -40°F up to +158°F	Seat orifice size	6 mm
Working pressure		<b>Body materials</b>	AISI 303, AISI 316L		
3000 psi	3000 psi			Marking	Production date, 3 stars, valve number
Nominal flow rate	CV = 1.1	Leak rate	<1.10 <sup>-5</sup> m bar L/s		

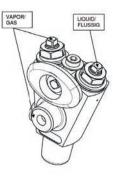
## D195S



## SPECIFICATIONS

VAPOR	

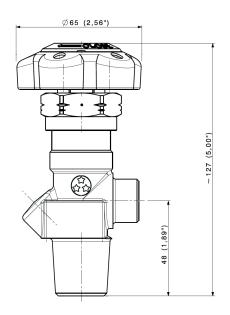
-74 (2,89\*)



Connections	According (inter-)national standards and customer's specifications	Temperature range	-20°C up to +65°C -4°F up to +149°F	Seat orifice size	6 mm
Working pressure	200 bar 3000 psi	Body materials	Stainless steel 1.4305 (AISI 303), 1.4435 (AISI 316L)	Marking	$\pi$ 0029 (according to TPED), manufacturing
Nominal flow rate	CV=0.9	Leak rate	<1.10 <sup>5</sup> m bar L/s		date, 3 stars, valve part number, valve inlet, valve outlet







## SPECIFICATIONS

Connections	According (inter-)national standards and customer's specifications	Temperature range	-40°C up to +65°C -40°F up to +149°F	Leak rate	<1.10 <sup>-5</sup> m bar L/s
Working pressure					
	3000 psi	<b>Body materials</b>	Stainless steel 1.4305 (AISI 303),	Seat orifice size	6 mm
Nominal flow rate	V=0.9		1.4435 (AISI 316L), Brass CW617N, ASB		

## D154S (Drum valve)



## SPECIFICATIONS

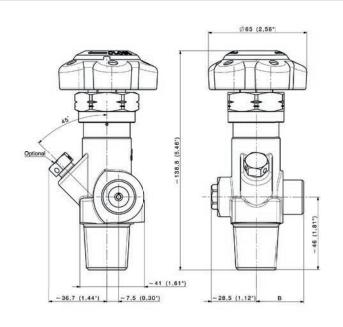
S lobes Hand afteel	
and the second sec	

Connections	According (inter-)national standards and customer's specifications	Temperature range	-20°C up to +65°C -4°F up to +149°F	Seat orifice size	6 mm
Working pressure	200 bar 3000 psi	Body materials	Stainless steel 1.4435 (AISI 316L)	Handwheel type	Manual or Key operated
Nominal flow rate	1 – D154S / TDB – D154S-KEY	Leak rate	<1.10 <sup>-s</sup> m bar L/s	Marking	$\pi$ 0029 (according to TPED), manufacturing date, 3 stars, valve part number, valve inlet, valve outlet

149.2







## SPECIFICATIONS

Connections	According (inter-)national standards and customer's specifications	Temperature ran
Working pressure	200 bar 3000 psi	Body materia
Nominal flow rate	CV = 0.3	Leak ra

 erature range
 -20°C up to +65°C

 -4°F up to +149°F

 ody materials

 Stainless steel 1.4305 (AISI 303), 1.4435

 (AISI 316L)

eak rate <1.10<sup>-6</sup> m bar L/s

Marking π (according to TPED), manufacturing date, 3 stars, valve part number, valve inlet, valve outlet

Seat orifice size 6 mm



## PACKED TYPE CYLINDER VALVES | 12MM ORIFICE / 200 BAR

- Cylinder valves for high purity, corrosive and toxic gases
- 200 bar
- 6mm orifice size

## **KEY FEATURES**

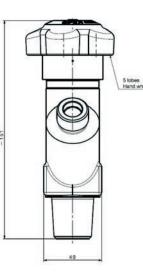
- 2-piece sturdy stem design.
- Non-rotating, thread less lower spindle
- No particle shedding threading in gas wetted valve cavity.
- Self-adjusting, spring-loaded V-ring gland packing
- Metal to metal sealing by a nickel ring
- Left hand threaded counter nut to secure sealing mechanism even under excessive torque.
- O-ring fitted into gland nut guarantee a secondary sealing and exclude humidity.
- Soft seat offers low operating torque and is captivated to avoid extrusion and blockage of the valve.

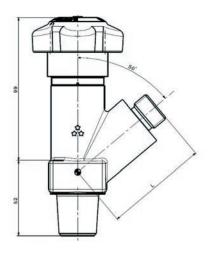


D158 (Drum valve)



### **SPECIFICATIONS**





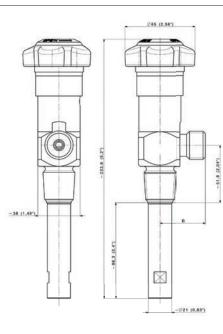
Connections	According (inter-)national standards and customer's specifications	Temperature range	-20°C up to +65°C -4°F up to +149°F	Seat orifice size	12 mm
Working pressure	200 bar 3000 psi	<b>Body materials</b>	Stainless steel 1.4435 (AISI 316L)		
	2000 h21				$\pi$ 0029 (according to TPED), manufacturing
Nominal flow rate	CV = 2.9	Leak rate	<1.10 <sup>-5</sup> m bar L/s		date, 3 stars, valve part number, valve inlet, valve outlet





## **D183** (with non-return valve)





## SPECIFICATIONS

Connections	According (inter-)national standards and customer's specifications	Temperature range	-20°C up to +65°C -4°F up to +149°F	Seat orifice size	12 mm
Working pressure	200 bar 3000 psi	Body material	Stainless steel 1.4471 (AISI 316Ti), 1.4435 (AISI 316L)	Marking	$\pi$ (according to TPED), manufacturing date,
Nominal flow rate	CV = 1.1	Leak rate	<1.10 <sup>-5</sup> m bar L/s		3 stars, valve part number, valve inlet, valve outlet

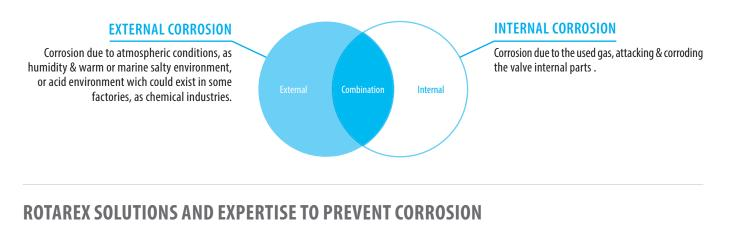


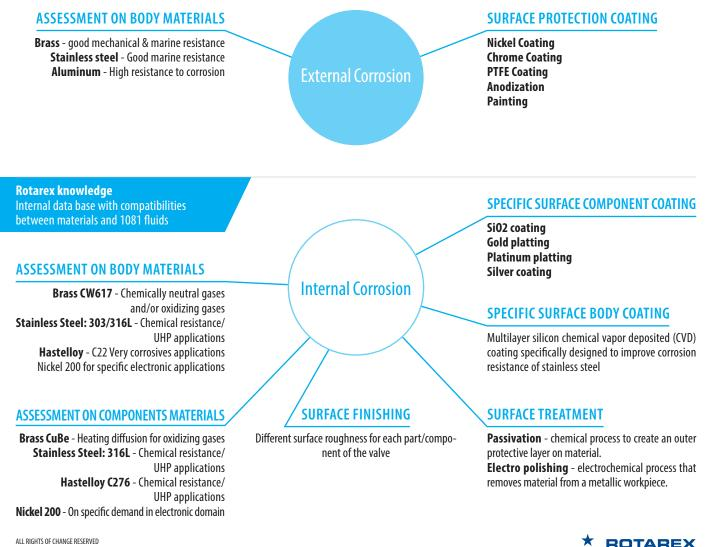
# **CORROSION PROTECTION SOLUTIONS FROM ROTAREX**

## **CORROSION PHENOMENONS ON GAS VALVES & EQUIPMENT**

The word corrosive refers to any chemical that will dissolve the structure of an object. They can be acids, oxidizers, or bases. When they come in contact with a surface, the surface deteriorates.

Some compressed gases are corrosive. Corrosive gases can attack and corrode metals. They can also burn and destroy body tissues on contact. Common corrosive gases include ammonia, hydrogen chloride, chlorine, methylamine, diborane, bromine trichloride, hydrogen bromide and bromine trifluoride.





44







# A FULL LINE OF GAS CONTROL SOLUTIONS



# COMPLETE SOLUTIONS FROM SOURCE TO PROCESS.

ROTAREX is helping engineers worldwide to get better gas results: from ultra high purity production and medical care facilities to industrial and LPG applications, as well as alternative energy vehicles, fire suppression, diving, aerospace, cryogenics, laboratory, petro-chemical and welding. ROTAREX applies almost 100 years of know-how and experience to custom design, develop and manufacture the high performance valves, regulators and fittings to suit your needs, all in one hand. Discover the difference ROTAREX can make in your world.

**CYLINDER VALVES** 

EQUIPMENT

FIRETEC

AUTOMOTIVE

LPG/SRG

**MEDITEC** 







BRASIL / CHINA / FRANCE / GERMANY / INDIA / INDONESIA / ITALY / JAPAN / LUXEMBOURG / MALAYSIA / MIDDLE EASE / MEXICO / PHILIPPINES / POLAND / SINGAPORE / SOUTH KOREA / SPAIN / THAILAND / TAIWAN / UNITED KINGDOM / USA / VIETNAM





#### WORLDWIDE HEADQUARTERS

**ROTAREX S.A.** 24, rue de Diekirch, L-7440 Lintgen Luxembourg Tel.: +352 32 78 32-1 Fax: +352 32 78 32-854 E-mail: info@rotarex.com



#### **REGIONAL / COUNTRY HEADQUARTERS**

NORTH AMERICA

USA Rotarex North America Hackettstown E-mail: northamerica@rotarex.com

SOUTH AMERICA BRASIL

**Rotarex Brazil Ltda** São Paulo E-mail: brasil@rotarex.com

CENTRAL AMERICA

Rotarex Mexico Mexico City E-mail: mexico@rotarex.com EUROPE

EUROPEAN HEADQUARTERS Rotarex S.A. Luxembourg 24, rue de Diekirch, L-7440 Lintgen, Luxembourg Tel.: +352 32 78 32-1

E-mail: salesceodeux@rotarex.com ITALY Rotarex Italia S.r.I. Ciliverghe di Mazzano E-mail: italia@rotarex.com

SPAIN Rotarex Spain Madrid

E-mail: spain@rotarex.com

Rotarex France Paris E-mail: france@rotarex.com GERMANY Rotarex Germany Gladenbach

E-mail: germany@rotarex.com

POLAND Rotarex Polska Brzeg E-mail: polska@rotarex.com

UNITED KINGDOM Rotarex UK Ltd. London E-mail: uk@rotarex.com ASIA - PACIFIC

SINGAPORE Rotarex Fareast Pte Ltd Singapore E-mail: fareast@rotarex.com

CHINA Rotarex Star Shanghai E-mail: china@rotarex.com

**JAPAN Rotarex Japan Ltd** Tokyo E-mail: japan@rotarex.com

INDIA Rotarex ENGG. PVT. LTD. Mumbai E-mail: india@rotarex.com

SOUTH KOREA Rotarex South Korea Hwasung-si E-mail: korea@rotarex.com

THAILAND Rotarex (Thailand) Co Ltd. Pakkret E-mail: thailand@rotarex.com

TAIWAN Rotarex Taiwan Taipei E-mail: info-taiwan@rotarex.com **Rotarex Malaysia** Kuala Lumpur E-mail: malaysia@rotarex.com

MALAYSIA

PHILIPPINES Rotarex Philippines Manila E-mail: philippines@rotarex.com

INDONESIA Rotarex Indonesia Jakarta E-mail: Indonesia@rotarex.com

VIETNAM Rotarex Vietnam Hanoi E-mail: vietnam@rotarex.com

MIDDLE EAST / AFRICA

MIDDLE EAST Rotarex Middle East Dubai E-mail: middle-east@rotarex.com

For more contact details go to www.rotarex.com/locations

© 2023 - ROTAREX S.A. ROTAREX Equipment™ ROTAREX S.A. D00000\_CAT\_EN\_A4\_V03